MODELS: PRS-EXC, PRS-EXC-S, PRS-EXC-W



PRS Precision Gear Projector Mount Kit with EXC Ceiling mount



The PRS-EXC is the lowest profile universal projector mount available today. In a kit with the adjustable EXC ceiling column, it offers a quick and easy installation in addition to unmatched versatility. This convenienct kit allows for ceiling mount only.

Features:

- Tilt: +20°/-5°, Roll: ±10°, Swivel: 360° (when attached to an extension column), ±30° swivel (when flush mounted), which enables the image to be perfectly aligned with the screen
- For projectors up to 25 lbs
- Independent roll, pitch, and yaw adjustments provide easy image alignment
- Can be mounted directly to a single wood beam/ stud or concrete slab without disassembling the mount and without reinforcing the ceiling
- · Ceiling mount only
- Quick release mechanism to easily remove projector for maintenance
- · Cable management allows cables to be routed through projector mount out of sight
- Includes Spider® Universal adapter plate
- · Available in black, silver, and white

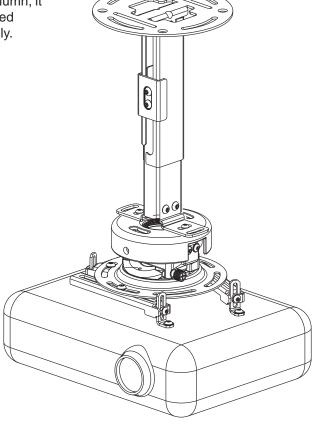
Dimensions:

For product dimensions, see page 2.

Accessories:

- Suspended Ceiling Kits (CMJ series)
- Ceiling plates (various models available)
- Extension Columns (various models available) Cathedral Ceiling Plate (ACC 912)
- Cord Management Adapter (ACC 800)
- Extension collar connector (ACC 109)
- Projector Wall Arm (PWA-14)
- Truss Ceiling Adapter (ACC 557)

- Unistrut Adapter (ACC 550)
- I-beam Clamps (ACC 558, ACC 559)
- Anti-vibration Plate (ACC 840, ACC 845)
- Side-side Adjuster (ACC 830)
- Cord Wrap (ACC 852, ACC 852S, ACC 852W)
- Escutcheon ring (ACC 640)



ARCHITECTS SPECIFICATIONS

and shall be located where indicated on the plans. It The Universal Projector Ceiling Mount shall be a Peerless model _ shall feature Tilt: +20°/-5°, Roll: ±10°, Swivel: 360° (when attached to an extension column), ±30° swivel (when flush mounted), which enables the image to be perfectly aligned with the screen. It shall have a 25 lb load capacity. It shall have a quick release spring loaded screw for easy removal and installation of the projector. It shall be constructed of aluminum alloy finished in black, white, or silver. Assembly and installation shall be done according to instructions provided by the manufacturer.

Peerless Industries. Inc. 3215 W. North Ave. Melrose Park, IL 60160 708-865-8870 800-865-2112 Fax 708-865-2941

www.peerlessmounts.com

TECHNICAL DATA SHEET

MODELS: PRS-EXC, PRS-EXC-S, PRS-EXC-W

All dimensions shown as: inch (mm)

Dimensions:

Weight:

7.475 lb (3.39 kg)

Shipping weight:

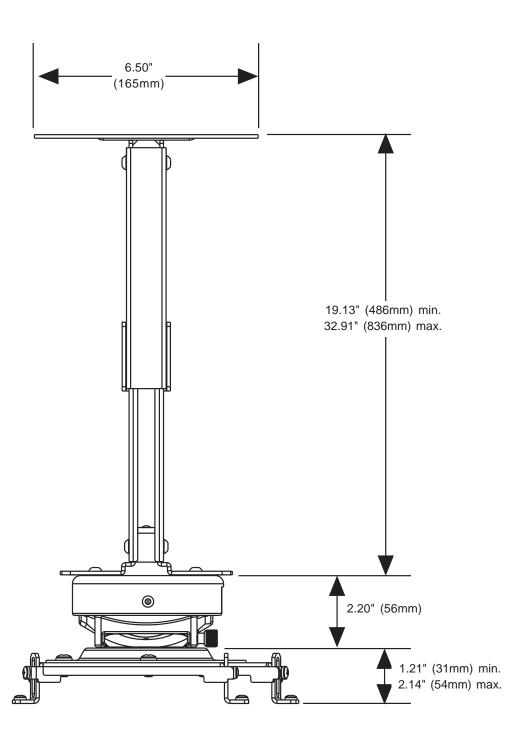
8.81 lb (3.99 kg)

Maximum Load Capacity:

25 lb (11.34 kg)

Shipping Carton dimensions:

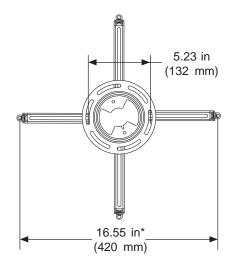
L = 19.375 in (492 mm) W = 10.00 in (254 mm) H = 4.375 in (111 mm)



ISSUED: 06-05-08 SHEET NO: 056-9632-1

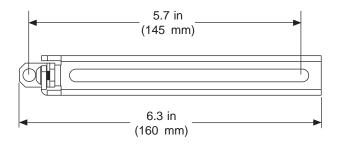
TECHNICAL DATA SHEET

MODELS: PRS-EXC, PRS-EXC-S, PRS-EXC-W

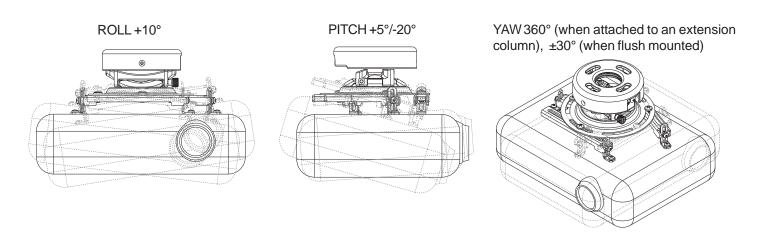


*Mounting holes on projector must be within a 16.6" diameter in order to use this product.

DETAIL OF ADAPTER PLATE



DETAIL OF CHANNEL



Peerless Industries, Inc.
3215 W. North Ave. Melrose Park, IL 60160
708-865-8870 800-865-2112 Fax 708-865-2941
www.peerlessmounts.com